

# **Content Creator Checklist**

## myUK Learning Compatible Software

It is required that you use one of the following to create WBTs for myUK Learning

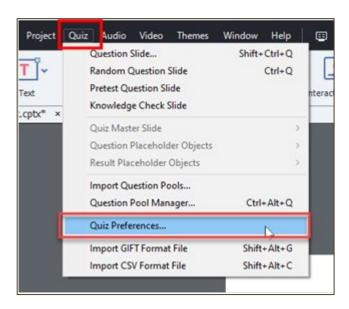
- Adobe Captivate
  - > HTML5 and Scorm compliant
  - Free download from UK Software Downloads with Linkblue account
    - o <a href="https://download.uky.edu/">https://download.uky.edu/</a>
  - Supported by UKIT Helpdesk
  - > Free HR T&D class instruction for staff and faculty
    - o <a href="http://www.uky.edu/hr/retreats/technology-software-training">http://www.uky.edu/hr/retreats/technology-software-training</a>
- Echo360
  - > HTML5 and Scorm compliant
  - > Free download from UK Software Downloads with Linkblue account
    - o https://download.uky.edu/
  - Supported by UKIT Helpdesk
- Articulate
  - > HTML5 and Scorm compliant
  - Software is available at additional departmental cost

# myUK Learning Setting Standards

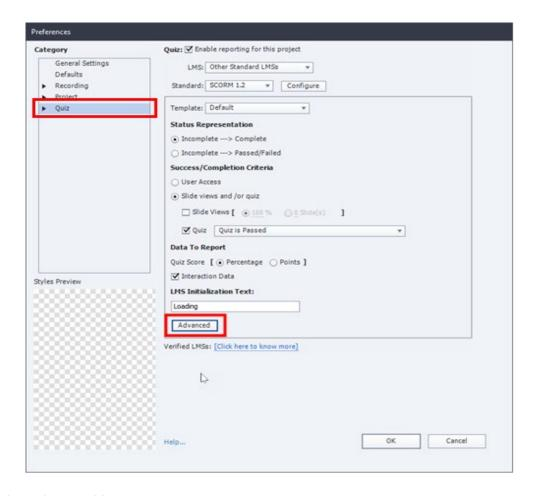
Failure to input the standard settings in Captivate will result in the course not being compatible in myUK Learning

## Captivate Required Setting Instructions: Send Data On Every Slide

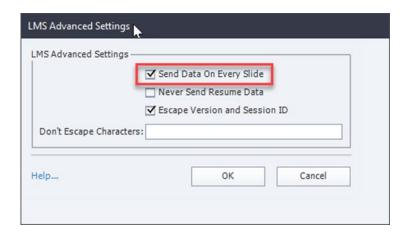
- 1. Click on the Quiz menu option.
- 2. Click Quiz Preferences.



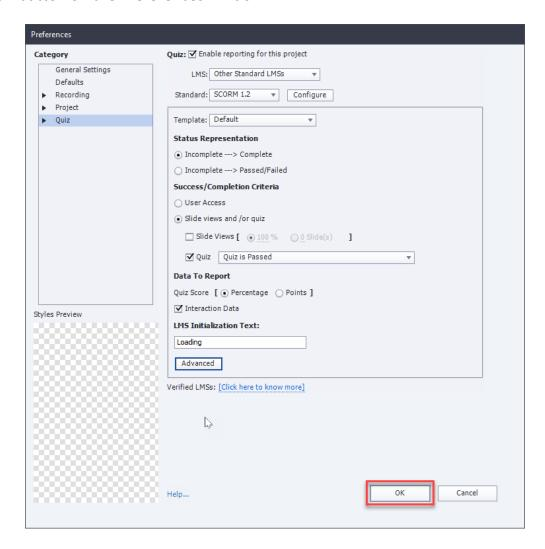
The Preferences Window will open. It should open to the Quiz section. If not, click the Quiz button under Category.



- 3. Click the Advanced button.
  - The LMS Advanced Settings window will open.
- 4. Click to check the box for Send Data On Every Slide.
- 5. Then click OK.



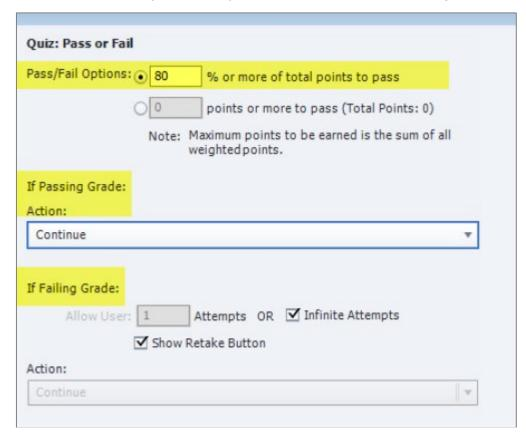
6. Click the OK button on the Preferences window.



7. End.

# **Helpful Tips for Content Creators & Uploaders**

- Captivate Pass / Fail Option Settings
  - ➤ When Success/Completion Criteria is based on slide views, use a value of at least one slide less than 100% to ensure users receive credit.
  - When a guiz is passed or failed:
    - o If passing grade, select the appropriate action from the drop-down box.
      - Typically, this action will be to Continue with the course.
    - If failing grade, typically user will be shown the Retake Button and have Infinite Attempts to pass the quiz.
      - Some WBT creators may only allow one attempt to complete the quiz and require user to retake the course or repeat a portion of the course before attempting the quiz again. If this is the case, select the appropriate contact person or steps the user should take in the action field



- Text and audio are needed for all screens/pages of a WBT
  - Suggestions on WBT closing verbiage:
    - You may now close THIS browser window to exit the course. This concludes the WBT.

- o You may now close THIS browser window to receive credit for this course.
- References to the Log Off button are no longer needed (as was required in LSO)
- Size Limitations: Upload limit is 500 MB for each content object
- Publish as HTML5
- No spaces in the Zip File name when publishing, underscores are recommended in place of spaces

#### **ADA Compliance Checklist**

# Failure to adhere to the ADA compliance will result in the course not being uploaded to myUK Learning

- Content to be SCORM 1.2 compliant and published in HTML5 format
- There is matching audio narration and captioning on every slide
- Provide text alternatives (Alt-Text) for non-text content (i.e. images)
- Provide an alternative that presents equivalent information for video-only and/or audioonly content
- A minimum 6:1 contrast ratio on all colors between text and background
  - o <a href="https://www.userway.org/contrast-checker#">https://www.userway.org/contrast-checker#</a>
- All fonts are at least 18pt
- Closed Captioning should be at least 24pt
- Color Blind considerations (Blue/Yellow) and (Red/Green)
  - > Do not use colors to convey important information
  - Increase contrast between similar colors
  - > Lighten light colors and darken the dark ones
  - Increase the saturation of colors
  - Use patterns and symbols

#### **UK Branding Guides**

http://webgov.uky.edu/standards/

http://webgov.uky.edu/web-styleguide/components/

http://webgov.uky.edu/web-styleguide/styles/